

June 24, 2021

Quarterly Meeting

# Welcome & Introductions

Thank you for joining us!

Please share your name and what organization you are representing in the chat box.





# Poll – Future Meetings



# LIHC Updates

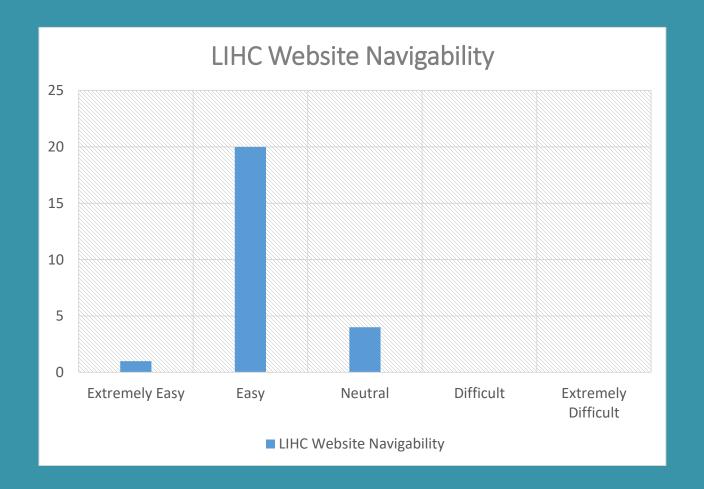
- March Poll Results
- LIHC Reboot
- Featured Presentation by Melissa Bauer of DataGen
   2020 Community Health Assessment Survey (CHAS) Analysis



## March Poll Results

**Q:** How would you rate the navigability of the LIHC website on a scale of 1 to 5, with 1 being the easiest to navigate and 5 being the most difficult to navigate?

A: Majority said Easy





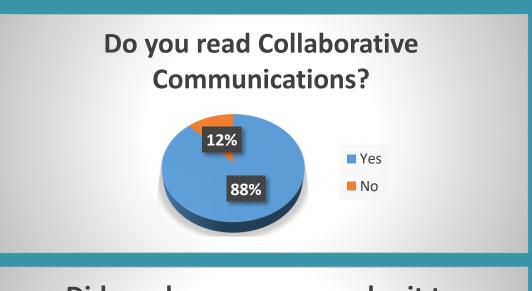
## March Poll Results

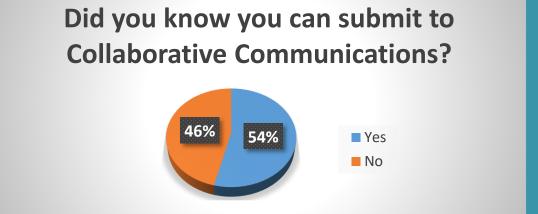
**Q:** Do you read the LIHC's bi-weekly Collaborative Communications Events email blast?

A: Majority said Yes

**Q:** Did you know that you can submit your free events and resources to be included in the LIHC's bi-weekly Collaborative Communications Events email blast?

A: Majority said Yes



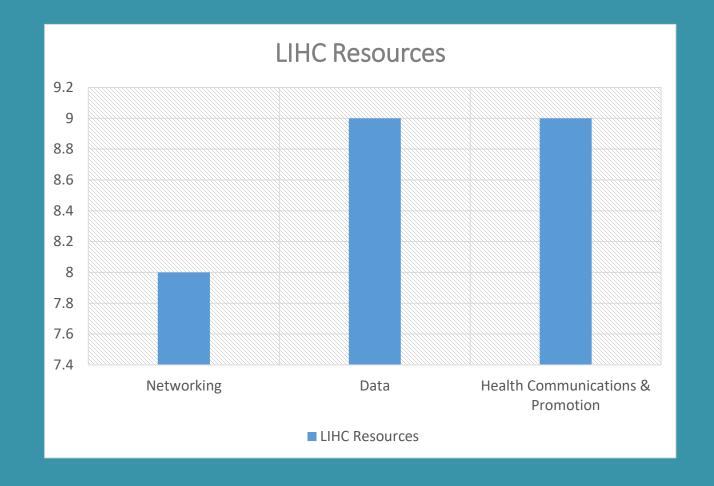




## March Poll Results

**Q:** What is the main service/benefit/resource for which you rely on the LIHC?

A: Majority said Data and Health Communications & Promotion





## LIHC SWOT Analysis

#### **Takeaways and Conclusions**

- LIHC's strength continues to lie in our unique conglomerate of partners—big hospitals, small CBOs, libraries, municipalities, all rowing in same direction to reduce chronic disease
  - Not just sector-specific
- There is a better public understanding of critical role of social determinants of health (SDH) in light of pandemic—great opportunity for us as a group to make a big difference in this region
  - Looked at SDH before it became more mainstream
  - Upcoming Medicaid waiver
- All LIHC orgs are part of the SDH "spectrum," so to speak; health in all policy- every sector touches health in some way
- Data collection and analysis continue to be a top priority, especially as counties and hospitals prepare for the 2022 CHNAS; plan to resurrect prep work group in Fall 2021
- Assist with health promotion of programs, SDH interventions, etc. New Opportunity



## LIHC Reboot

#### Why?

- Loss of funding was a driver
  - Less resources, but more autonomy
  - Less staff, need to streamline LIHC out of necessity
- Wanted to visually align with allied association logos design and tone
  - Nassau-Suffolk Hospital Council (NSHC), oversees the LIHC
  - NSHC and its sister association in the Hudson Valley, the Northern Metropolitan Hospital Association (NorMet), align with the advocacy activities of the Suburban Hospital Alliance of New York State (SHANYS)



## LIHC Reboot

#### **Enhanced Logo**



#### **Website Improvements**

- Informed by your feedback
- Currently in the process of enhancing website to be more user-friendly and intuitive
- Keeping events calendar

#### **Collaborative Communications**

- Condensed to include more of your events, job listings, etc.
- New look to come



## **Alliance Health Communications**

- A new service of the Suburban Hospital
   Alliance of New York State
- Comprehensive health communications services aimed specifically at not-forprofit community-based organizations in the health, social services, and public health sectors that work within tight budgets
- An outgrowth of inquiries we've received from both Long Island and the Hudson Valley region





### **Alliance Health Communications**

Rockland County
Department of
Health

Co-branded social media posts





## Herd Immunity = Safe Communities

COVID-19 vaccines are the key to achieving herd immunity and ending the pandemic.

Rockland County



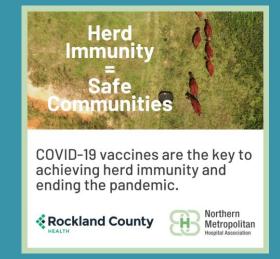


### Herd Immunity = Safe Communities

COVID-19 vaccines are the key to achieving herd immunity and ending the pandemic.



Rockland County





### **Alliance Health Communications**

Nassau Library Health Share

New logo





## **Featured Presentation**

**Melissa Bauer** 

Principal Healthcare Informatics Analyst

DataGen Healthcare Analytics





# Community Health Assessment Survey Reports

Melissa Bauer

**Principal Healthcare Informatics Analyst** 

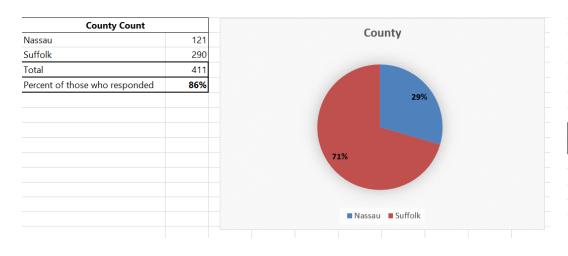
DataGen

mbauer@hanys.org



## Report Content

- Blended Excel/Power Pivot Model
- Overall and Individual County Tabs
  - Counts & percentages
  - Visualizations of report demographics

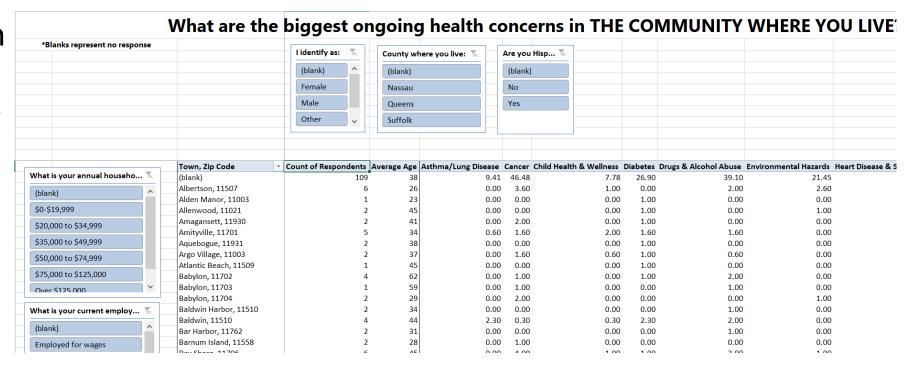


Age Group Count		A D
18-24	47	Age Range
25-34	95	
35-44	82	13% 11%
45-54	69	
55-64	71	
65+	53	17%
Total	417	
Percent of those who responded	87%	
		16%
		20%
		■ 18-24 ■ 25-34 ■ 35-44 ■ 45-54 ■ 55-64 ■ 65

6/25/2021 Slide 16

# Report Content

- Individual Question Tabs
  - Filter by County and demographics
  - Zip code level detail
  - Response scoring



## Report Content

## County Rank Tabs

Question	Answer	Value	Percentage	Rank
What are the biggest ongoing health concerns in THE COMMUNITY WHERE YOU LIVE? (Please check up to 3)				
	Drugs & Alcohol Abuse	47.35	16.11%	1
	Diabetes	41.30	14.05%	2
	Cancer	38.00	12.93%	3
	Heart Disease & Stroke	36.15	12.30%	4
	Mental Health Depression/Suicide	28.90	9.83%	5
What are the biggest ongoing health concerns for YOURSELF? (Please check up to 3)				
	Heart Disease & Stroke	44.00	16.00%	1
	Women's Health & Wellness	34.00	12.36%	2
	Obesity/Weight Loss Issues	31.00	11.27%	3
	Cancer	30.00	10.91%	4
	Diabetes	30.00	10.91%	5
What prevents people in your community from getting medical treatment? (Please check up to 3)				
	Fear (e.g. Not ready to face/discuss health	47.50	18.34%	1
	No Insurance	45.10	17.41%	2
	Unable to Pay Co-pays/Deductibles	38.60	14.90%	3
	Don't Understand Need to See a Doctor	30.35	11.72%	4
	Lack of Availability of Doctors	21.50	8.30%	5
Which of the following is MOST needed to improve the health of your community? (Please check up to 3)				
	Clean Air & Water	44.48	16.17%	1
	Healthier Food Choices	34.10	12.40%	2
	Mental Health Services	30.73	11.17%	3
	Job Opportunities	28.20	10.25%	4

6/25/2021 Slide 18

# Overall Response & Demographic Detail

Survey Timeframe: January-December 2020

- 480 responses receivéd
- 86% from Nassau or Suffolk County (Queens or blank others)
- 59% respondents income >=\$50,000
- 65% were female
- 59% between the age of 25 and 54
- 94% currently had health insurance
- 44% White/Caucasian
- 63% employed for wages
- 65% had attended some college, or received a degree (undergraddoctorate)

6/25/2021 Slide 19

## Thank you! Questions?

**Melissa Bauer** 

Principal Healthcare Informatics Analyst

DataGen Healthcare Analytics





## **Moving Forward**

- LIHC rededicated commitment to hyperlocal data collection and analysis
- Plan to resume thematic reports— another data point, enables us to work with the media
  and allied health affiliates to call attention to public health needs in our communities,
  something for them to report on and lend more credibility to the LIHC
- Quarterly meetings to continue; other meetings as needed, if needed
- 2022 CHNAS Work Group to come in Fall 2021
- Next meeting: Thursday, September 23, 2021 at 9:30am-11:30am



## Adjournment

Thank you!

www.lihealthcollab.org (631) 257-6964 info@lihealthcollab.org

